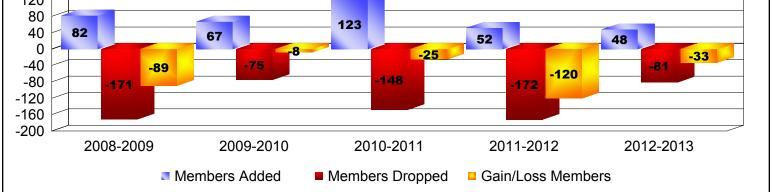
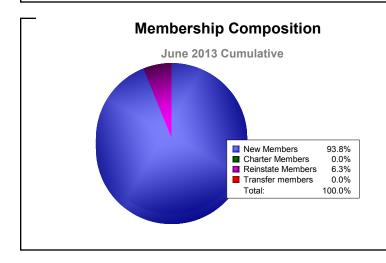
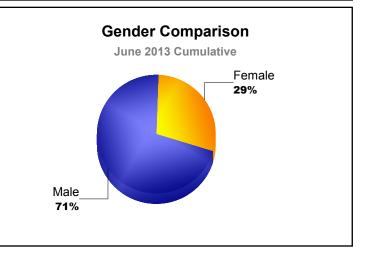
District 115CN

Year	New Clubs	Dropped Clubs	Gain/ Loss Clubs	New Members	Charter Members	Reinstate Members	Transfer Members	Total Member Added	Total Members Dropped	Gain/ Loss Members
2008-2009	1	-2	-1	53	23	6	0	82	-171	-89
2009-2010	0	-1	-1	62	0	3	2	67	-75	-8
2010-2011	1	-2	-1	66	35	22	0	123	-148	-25
2011-2012	0	-2	-2	47	0	5	0	52	-172	-120
2012-2013	0	-1	-1	45	0	3	0	48	-81	-33
Average	0	-2	-1	55	12	8	0	74	-129	-55
1.2 0.8 0.4 -0.4 -0.4 -0.8 -1.2 -1.6 -2	1 -2 2008-20		0 	2010	1 -2 2010-2	011	0 - 2 2011-2012		-1 -1 2012-2013	
 New Clubs Dropped Clubs Gain/Loss Clubs 										
120 80	82		67		123		52		18	







MBR0065